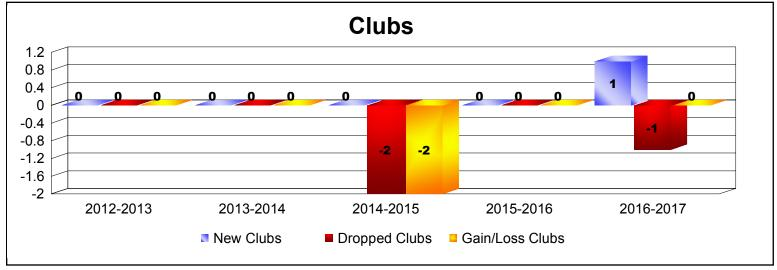
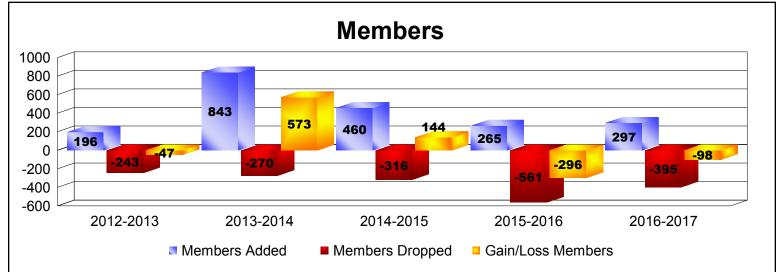
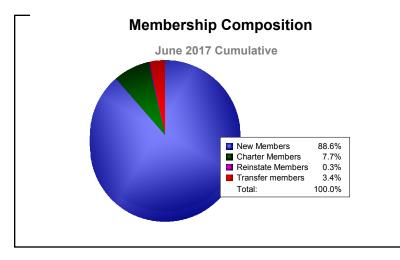
District 334 C

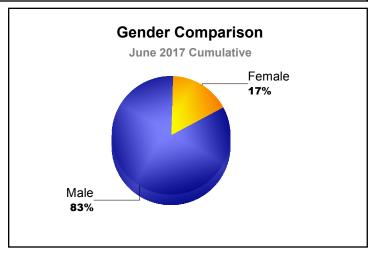
As of June 2017 Cumulative

Year	New Clubs	Dropped Clubs	Gain/ Loss Clubs	New Members	Charter Members	Reinstate Members	Transfer Members	Total Member Added	Total Members Dropped	Gain/ Loss Members
2012-2013	0	0	0	189	0	1	6	196	-243	-47
2013-2014	0	0	0	840	0	2	1	843	-270	573
2014-2015	0	-2	-2	456	0	2	2	460	-316	144
2015-2016	0	0	0	259	0	0	6	265	-561	-296
2016-2017	1	-1	0	263	23	1	10	297	-395	-98
Average	0	-1	0	401	5	1	5	412	-357	55









MBR0065 Page 1 of 1 7/21/2017 12:50:34PM